Technical drawing E-2



-

# **COLORLESS SPACERS AND SCREW COVERS : DETAILS AND FINISHES**



## **Dimensions**

#### . U profiles

for Dacryl<sup>®</sup> 15 mm thick:  $20 \times 20$  mm / 2 mm thickness

for Dacryl<sup>®</sup> 18 & 20 mm thick:  $25 \times 25$  mm / 2 mm thickness

 Colorless spacers 15 mm lenght

#### **Specifics**

• No bending

· Mirror-polished stainless steel, polished and brushed brass finishes on order only for 25x25 U profiles

## **Finishing U profile**



chromed aluminium



Black RAL 9005 Textured

White RAL 9010 textured



Grey RAL 9006 Textured

_	
1000	Stainless
	Brushed

Stainless steel Mirror polished





Polished

Brass

less steel





Screw cover, finish: brass

## Diamètres

• 12 mm : screws ø3.5 max / screw head ø6

18 mm : screws ø6 max / screw head ø20



Screw cover, finish: chrome

**Finishes** 

- . chrome
- brass



Wall offset • 15 mm

Technical drawing E-2



Colorless spacers and aluminum screw covers. Anodized aluminum profiles

#### Uses

·Wall fixing

#### **Bindings**

• On a flat surface

#### Dimensions

Lateral U-profiles
for Dacryl<sup>®</sup> 15 mm thick:
20 × 20 mm / 2 mm thickness
for Dacryl<sup>®</sup> 18 & 20 mm thick:
25 × 25 mm / 2 mm thickness

#### **Deliverables**

Livré monté:

Delivered assembled:

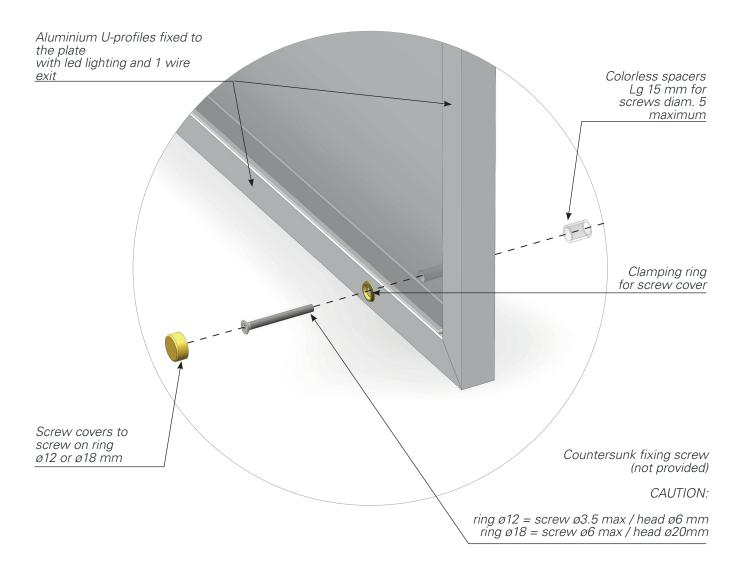
Dacryl<sup>®</sup> panels with protections and mounted U-profiles with integrated led lighting
Wire output soldered on leds, ready to connect

Power supply 220 V for12v led lighting

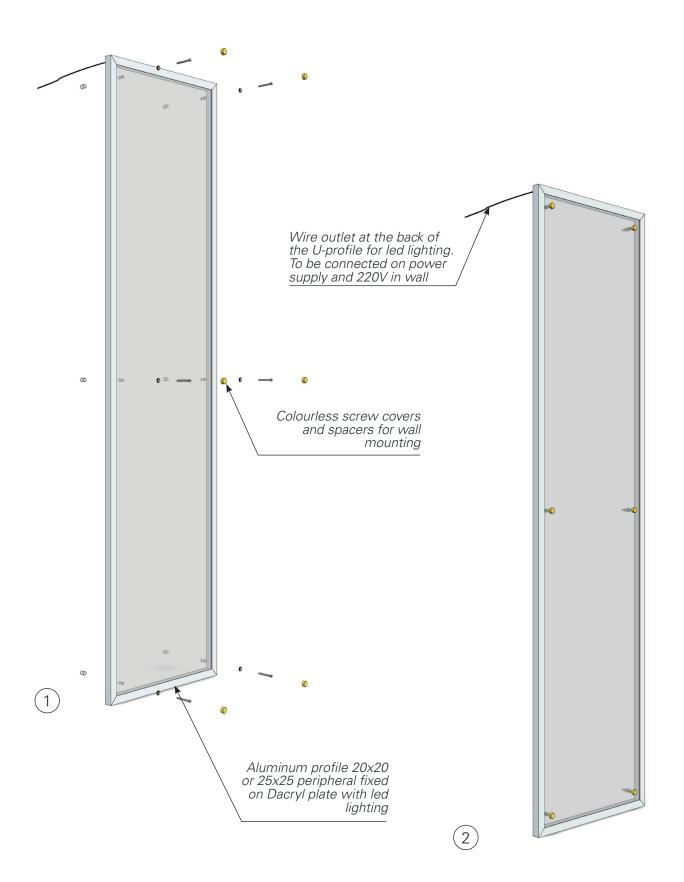
 Screw covers and spacers colourless supplied for installation (mounting screws not included)

Technical drawing E-2

## **Description of deliverables**

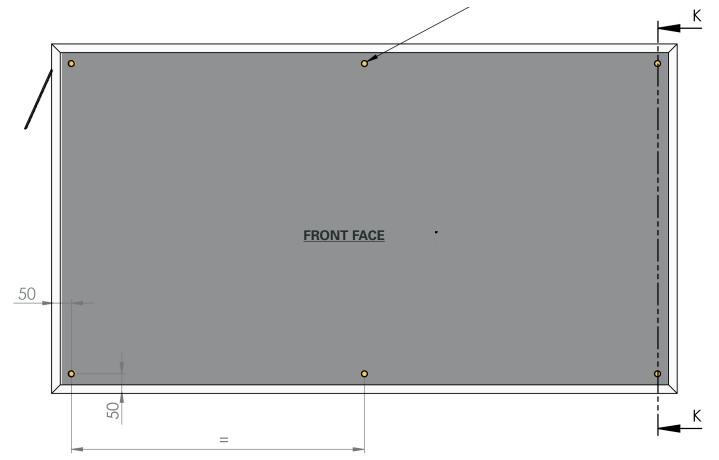


Technical drawing E-2



Technical drawing E-2

## **General informations**



## Technical plan product description

