


PIVOTED DOOR WITH FIXED SASH: DETAILS AND FINISHES

Opening frame



Dimensions

- Square tubular structure in steel for Dacryl® 15 mm thick: 16 × 16 mm
- · <u>Closing dishes</u> width 40 mm / thickness 3 mm
- Finishing plates 2 mm thick width 40 mm



Technical drawing P-1W



Uses

. In impost

Bindings

- . Door frame
- . Opening on top and bottom pivot

Option

- Offset pivot
- · Dacryl® handle

Dimensions

- Standard doors: W 830 x H 2040
- <u>Door frame:</u> angle irons 40 x 20 with tubular reinforcement 40 x 20
- Closing dishes width: 40 mm thickness 3 mm
- Finishing dishes width: 40 mm thickness 2 mm

Deliverables

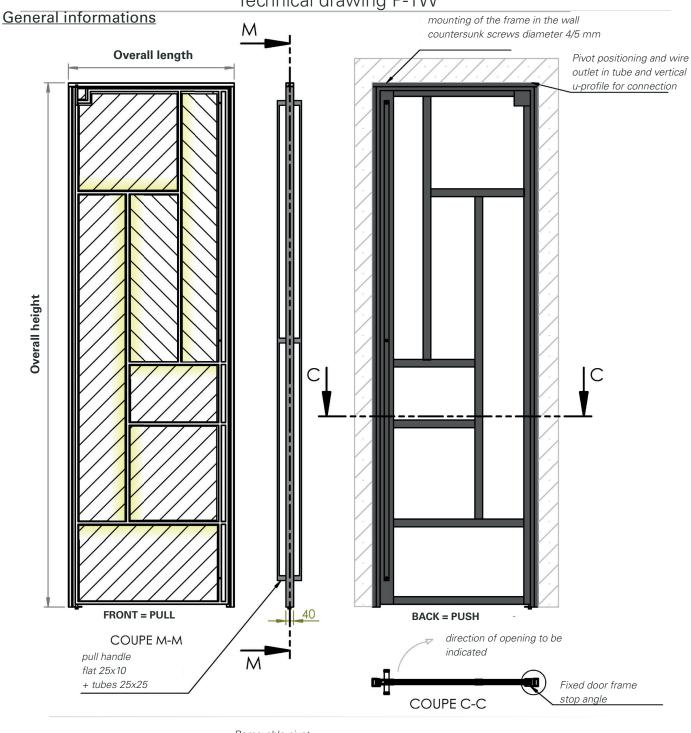
Delivered ready to install:

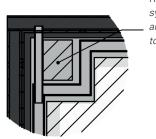
- · Dacryl® panels in pivot-opening frame
- . Door frame ready to be fixed
- Wire outlet welded on installed leds, coming out of the pivot
- Remote 220 V power supply for 12v led lighting
- Full-height handle on frame opening on 1 side

Technical drawing P-1W



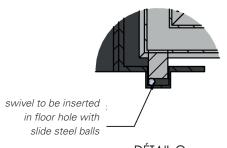
Technical drawing P-1W





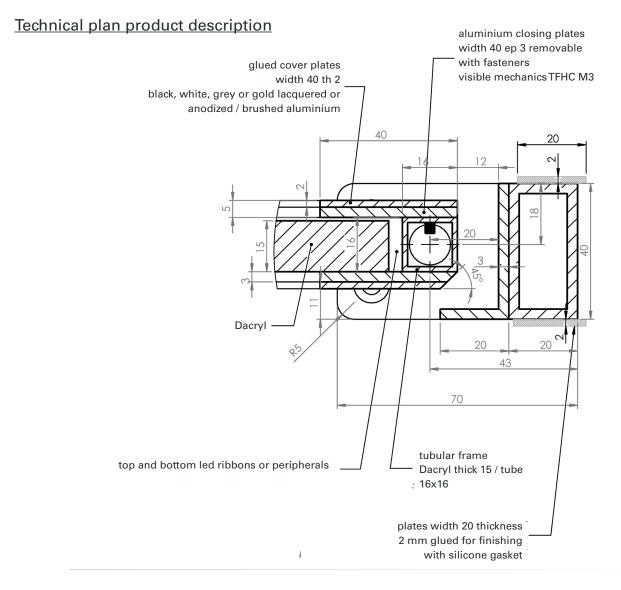
Removable pivot system for installation and adjustment of top door

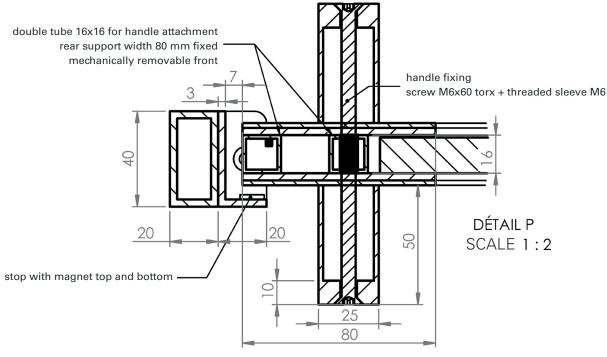





DÉTAIL O SCALE 1:2

Technical drawing P-1W





tailor-made variants



Dacryl® double door set on pivot with 2 Artwork fixed frames

Only on consultation for study and costing

